


## JUNE 2022 POLICE REPORT

(Released July 11, 2022)

Case Reports <sup>1</sup>	2022			Previous Years			
	June	YTD	Projected	2021	2020	2019	
Crimes (#)	29	137	275	189	202	180	
Person	11	60	120	79	63	56	
Property	9	44	86	72	109	104	
Society	9	33	69	38	30	20	
Case Type/ Pop (#/1000 population)			18.1	14.1	17.0	16.4	

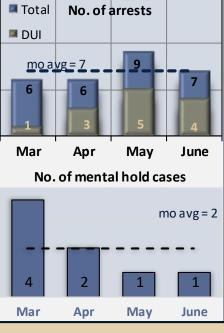
## Crime Types: Last 4 Months (Mar 2022 – June 2022)

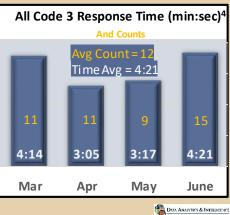


Mar Apr May June	iviar	Apr IVI	ay June	iviar Apr iviay June		
Police Activity <sup>2</sup>	Monthly Average <sup>3</sup>	Mar-22	Apr-22	May-22	Jun-22	Jun-21
Citizen Calls for Service (CFS)	261	250	235	280	279	271
Pro a cti ve Policing	911	879	1,030	823	912	536
Selected Call types						
Domestic Violence	6	8	6	3	5	5
Crisis/Mental Health/CIT	4	4	6	6	1	4
Juve nile Activity	14	14	18	14	11	9
School Checks	64	73	73	60	51	29
Traffic Stops	154	133	173	143	167	65
Location Checks <sup>5</sup>	344	396	392	255	331	204
Crash Response	24	19	17	25	36	21
Welfare Checks	20	18	15	26	20	14
Property Crime Calls <sup>6</sup>	16	20	16	19	8	11

## **Case Report Types**

- Person Crimes = murder, manslaughter, rape/sodomy, assault, intimidation and kidnapping offenses
- Property Crimes = robbery, burglary, larceny/theft, arson, destruction of property, counterfeiting, fraud, embezzlement, blackmail and stolen property offenses
- Society Crimes = drugs/narcotics, gambling, pornography, prostitution and weapons law violations





<sup>1</sup>Case Reports are compiled from ITS (Pre-NIBRS). <sup>2</sup>Police Call data reflects calls within the City of Star and all dispatched calls with a Star Deputy. <sup>3</sup>Monthly averages are based on the identified 2022 months. <sup>4</sup>Code 3 calls - Represents ALL incidents that are routed at Priority 3, where Priority 3 calls require an immediate emergency response. <sup>5</sup>Location Checks include Construction Site, Property, and Security checks. <sup>6</sup>Property Crime Calls include calls for theft, vandalism, burglary, and fraud.