

Property Crime Calls⁷

19

22

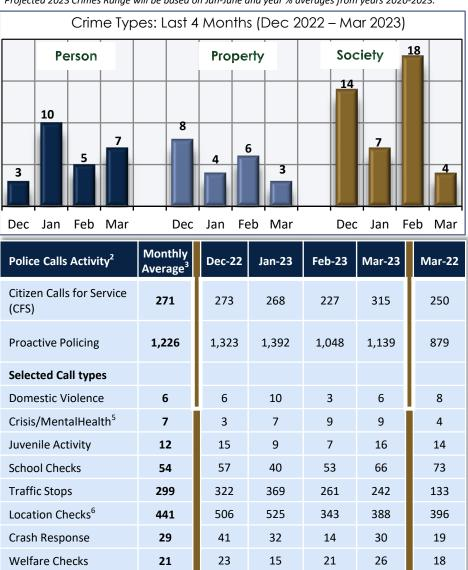
13

MARCH 2023 POLICE REPORT

(Released April 13, 2023)

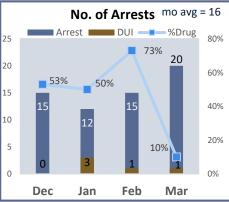
Offense Reported ¹	2023			Previous Years		
	March	YTD	Projected Range*	2022	2021	2020
Crimes (#)	14	64		266	185	209
Person	7	22		107	74	60
Property	3	13		92	59	99
Society	4	29		67	52	50
Crimes / Pop (#/1000 population)				17.5	13.8	18.8

*Projected 2023 Crimes Range will be based on Jan-June and year % averages from years 2020-2023.



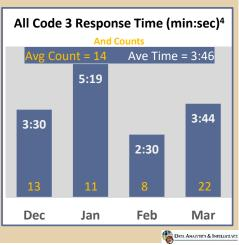
Case Report Types

- Person Crimes = murder, manslaughter, rape/sodomy, assault, intimidation and kidnapping offenses
- **Property Crimes** = robbery, burglary, larceny/theft, arson, destruction of property, counterfeiting, fraud, embezzlement, blackmail and stolen property offenses
- Society Crimes = drugs/narcotics, gambling, pornography, prostitution and weapons law violations



*Arrests are a count of arrest number per case, on the 48 Group A Offenses, and date of arrest.





¹Offense Reports are compiled from NIBRS RMS. ²Police Call data reflects calls within the City of Star and all dispatched calls with a Star Deputy. ³Monthly averages are based on the four identified months. ⁴Code 3 calls - Represents ALL incidents that are routed at Priority 3, where Priority 3 calls require an immediate emergency response. ⁵Calls are for Crisis, Mental Holds, Suicidal Subject and CIT calls. ⁶Location Checks include Construction Site, Property, and Security checks. ⁷Property Crime Calls include calls for theft, vandalism, burglary, and fraud.

24

20

16